Using IPA model to evaluate management criteria for State-owned enterprises

Nguyen Danh Nam^{1,*}, Uong Thi Ngoc Lan²



Use your smartphone to scan this QR code and download this article

ABSTRACT

In modern society, State management plays an important role. Therein, State-owned enterprises in Vietnam played a pivotal role in post-war economic development. Therefore, the main objective of the study is to analyze the evaluation criteria of State management for SOEs. The article identifies criteria and analyzes SOE management based on the Importance - Performance Analysis model to measure the gap between the level of importance and level of performance of the criteria. This research uses both qualitative and quantitative data obtained from interviewing experts and surveying 425 managers. The Cronbach's Alpha test, Exploratory Factor Analysis, Paired Samples T-Test, and IPA model are employed to analyze the data collected. The research results pointed out that the indicators of the evaluation criteria are scattered in four quadrants of the IPA model. Especially, the first quadrant has up to ten indicators that are evaluated at a low level of performance, focusing on efficiency and effectiveness criteria. It means the efficiency and effectiveness of State management have not been appreciated. The second quadrant which keeps up the good work has six indicators. The third quadrant (lower priority) has six indicators. And the fourth quadrant (possible overkill) has eleven indicators. The results brought practical implications for the managers of the State management agencies to understand the actual situation of State management for SOEs in recent years. From the analysis of the Importance and Performance in the IPA model, two criteria that need to be focused on improving are efficiency and effectiveness. The article also presents discussions and recommends solutions to improve the management of the State. In addition, matrix IPA is also being analyzed to provide a basis for managerial implications to improve the State management for SOEs in the future.

Key words: evaluation criteria, SOEs, State management, IPA model

¹East Asia University of Technology

²VNU University of Economics and Business

Correspondence

Nguyen Danh Nam, East Asia University of Technology

Email: ndnam.dr.90@gmail.com

History

Received: 23/5/2022Accepted: 29/11/2022Published: 31/1/2023

י וטם

https://doi.org/10.32508/stdjelm.v6i4.1071



Copyright

© VNU-HCM Press. This is an openaccess article distributed under the terms of the Creative Commons Attribution 4.0 International license.



INTRODUCTION

In modern society, state management plays an important role. Thanks to good governance, a country or a locality can develop rapidly despite limited national resources. On the contrary, bad governance can make a country or a locality become business slack and backward. The role of State management in the context of the market economy has been increased. The larger the size of the economy is, the higher the economic growth rate becomes. The more complex the economic structure becomes, the greater the State's management responsibility 1 is.

State-owned enterprises in Vietnam played a pivotal role in post-war economic development. However, their role has decreased due to the strong growth of the private sector in the socialist-oriented market economy. State-owned enterprises play an important role in state administration with the task of significant material force for the State to guide and regulate the economy, contributing to macroeconomic stability. Moreover, State-owned enterprises are the leading

force in science and technology application, setting an example of productivity, quality, and socio-economic efficiency and complying with the law.

To effectively manage State-owned enterprises, the Government of Vietnam promulgated the Law on State-owned Enterprises Management in 2014 to overcome inefficiencies. It is a sign that the Government attaches great importance to the state economic sector management. In fact, mechanisms and policies for the State-owned enterprises have barriers in mobilizing and concentrating resources. As a result, the state economic sector has not shown its position with the part in leading, motivating, and promoting the development of other economic sectors. At the same time, the state economy lacks the promotion of value chain linkages and promotes advantages in carrying out its mission to the country.

Several domestic studies analyzed the State-owned enterprises ^{2,3}. However, these studies only summarize the position and role of State-owned enterprises in the socialist-oriented market economy. But the criteria for evaluating the effectiveness of State manage-

Cite this article: Nam N D, Lan U T N. Using IPA model to evaluate management criteria for Stateowned enterprises. Sci. Tech. Dev. J. - Eco. Law Manaq.; 6(4):3820-3831.

ment for one has not been analyzed. Moreover, there are very few studies applying the IPA model to evaluate the effectiveness of State management for State-owned enterprises. Accordingly, research on the evaluation criteria of State management for State-owned enterprises is a new field with many gaps in theoretical and practice research. Hence, coming from the above situation and the research gap, this study aims to use the IPA model to evaluate management criteria for State-owned enterprises. Moreover, the results of the IPA matrix can help the Government, policymakers, and State-owned enterprises look for solutions to the stable and sustainable development of the national economy.

THEORETICAL BACKGROUND

State management for State-owned enterprises

There are many concepts of State-owned enterprises (SOEs), but there is no consensus because it changes over time and depends on conditions, circumstances, and the economy of countries. Schiavo-Campo & Sundaram showed that SOEs are enterprises in which the State holds more than half of their total assets⁴. In the OECD guidelines on corporate governance, SOEs are enterprises in which the State controls through full, majority, or significant minority ownership⁵. Based on economics theory, SOEs are organizations involved in goods and services products but not owned by any individual but belonging to society⁶.

In Vietnam, depending on the stage of economic development, the concept of SOEs has changed to be consistent with the actual requirements. According to Law on Enterprises 2020, "SOEs are enterprises in which the State holds more than 50 percent of the charter capital and has the right to vote as prescribed in Article 88 of this Law". Thus, the research on SOEs is approached in the direction of ownership, not in the way of management.

The term "State management" was born at the same time as the formation and existence of the State, described as a specific management method of the State. The World Bank defined State management as the exercise of political powers by an organization to manage a country and manage socio-economic resources for the development of that country.

In closing, State management is the use of management tools containing a system of policies, regulations, and legal documents to manage relationships in the socio-economic fields of the country. To maintain a stable situation and develop and achieve the highest

operational efficiency in each specific environmental condition and period.

Based on the above views, State management for State-owned enterprises is the use of the jurisdiction by State management agencies to impact purposefully, systematically, and synchronously. To make the most effective use of resources for SOEs to develop in the right direction, meet the goals, and be consistent with each diverse period.

Evaluation criteria of State management for State-owned enterprises

There are many different methods to evaluate state management for research fields. However, the widely used method is based on evaluation criteria. Developing evaluation criteria plays an important role in the management of the State⁸. Evaluation is the systematic and objective assessment of an on-going or completed policy implementation and outcomes to determine the relevance and fulfillment of objectives, management efficiency, effectiveness, and sustainability 8. This study synthesized theories and summarized the studies of Schiavo-Campo & Sundaram⁴, Dao⁹, and Le 10 and combined with the theory of "Good Governance", the evaluation criteria of State management for State-owned enterprises comprise of effectiveness, efficiency, relevance, sustainability, and equity. The content of the evaluation criteria is explained as fol-

Effectiveness is the power and authority of the management subject to influence, control, or dominate the managed objects in the system through legal tools, policies, decisions and orders consistent with objective laws to achieve management goals and meet the practical needs of society. The effectiveness of State management for State-owned enterprises is a social category that shows the relationship between the State and SOEs or is based on the extent to which the State exercises power with the degree of law observance and obedience of the SOEs. The effectiveness of State management for SOEs is the ultimate goal of the State in the management process of SOEs. It is evaluated by comparing results obtained in performing management functions and duties to accomplish the requirements for SOEs.

Efficiency is the management subject to optimally use input resources so that the managed objects achieve maximum operational results with minimum costs. The efficiency of State management for SOEs is the degree of fulfillment of requirements in the state management process based on good management of input resources so that SOEs can get the best performance results at the lowest cost.

Moreover, the efficiency of State management for SOEs is different from that of ordinary enterprises. Not only are SEOs achieving profits, but they also perform public tasks such as creating jobs and incomes for citizens, supporting the private sector, leading the economy to develop, exploring new fields, creating a corporate culture or business morality, and ensuring national security. Hence, evaluating the efficiency of State management for SOEs needs to consider the completed results of both aspects above.

Relevance is the reasonable, feasible, and consistent level between the contents in management activities and the objectives and orientations of the management subject to the managed objects. The relevance of State management for SOEs contains (i) the relevance between the system of legal documents and the objectives, orientations, and strategies for the development of SOEs; (ii) the relevance between socio-economic development policies and the activities of SOEs; (iii) the relevance between activities of SOEs and international practices. In other words, the activities of SOEs must be compatible with legal regulations, meet State management requirements and receive consensus among stakeholders in the economy. Additionally, it is also relevant to the content, method, form, inspection, and supervision of the operation process of SOEs.

Sustainability is the level of stability and sustainability overtime of the management subject in directing, operating, and managing the activities of the managed objects. The sustainability of State management for SOEs is the long-term stability of the system of policies and strategies combined with a long-term vision in the development orientation of SOEs. It is also structural stability at state agencies to be flexible and adaptive in management to changes in the integrated economy. In addition, documents related to the operation of SOEs must be open and flexible to meet the requirements of SOEs over a long period of time in order to realize two goals to ensure the process of production and business combined with the performance of public duties assigned by the State.

Equity is the level of balance in the implementing management requirements of the management subject in the exercise of rights and obligations of the managed objects. The equity of State management for SOEs is to ensure that all requirements and contents in the management process are distributed equitably without discrimination in terms of size, form, and type of business among SOEs. The promulgation of management documents must ensure the balance of rights and obligations, combined with the performance of assigned public utility tasks to meet the

State's requirements in stabilizing the market and orienting the country's socio-economic development.

METHOD

The IPA model

This study uses the Importance Performance Analysis model of Martilla & James based on the difference between the opinions of managers about the importance and performance of the evaluation criteria of State management for SOEs, forming a two-dimensional chart to simplify the interpretation of the collected data ¹¹. The IPA model is widely used in research on management and marketing ¹¹, hotel and tourism services ^{12,13}, dentistry, health care ^{14,15}, education ^{16,17} and banking ¹⁸.

When applying the IPA model, there are significant limitations. Hence, to overcome them, researchers have formed new methods such as IPA-IGA, integrated Kano - IPA, and IGA-PRCA ¹⁹. With the methods using IGA (a more advanced version of IPA), the researchers believe that IGA does not have a strict theoretical basis and attributes of importance are a function of the performance attributes ¹⁹. PRCA is applied to a limited number of elements or attributes of a product or service ¹⁹.

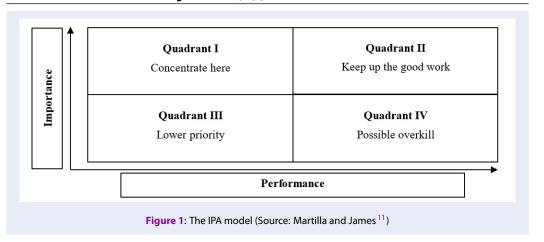
Applying the IPA-Kano integration method to assess the importance and performance per criterion is the most appropriate and feasible. The integrated model allows for the measurement of management activities based on the difference between the managers' views and management objects and researchers about the importance and performance of the fisheries public service management agencies in coastal regions and islands in Vietnam.

In the IPA model, if $P - I \ge 0$, State management for SOEs is good. In contrast with, if P - I < 0 is badly (see Figure 1).

Quadrant I: The criteria in quadrant I are very important in the State management for SOEs, but the performance is low. Therefore, the State management agencies should promote the development of these criteria. Quadrant II: The criteria in quadrant II are important in the State management for SOEs, and the State management agencies have performed well. Therefore, the State management agencies will maintain, preserve and promote those criteria.

Quadrant III: The criteria in quadrant III are not important as well as their performance is also low. And so, the State management agencies don't need to concentrate resources to develop these criteria.

Quadrant IV: The criteria in quadrant IV are not important in the State management for SOEs, but performance is good. Therefore, the State management



agencies don't need to use additional resources to develop these criteria because it will create waste.

Scale design

The preliminary scale contains four criteria with 34 indicators; evaluation of State management for SOEs is synthesized from the theories from the studies of Dao⁹, Le¹⁰ combined with the empirical survey.

To be relevant to the field of study, the authors discussed with twenty managers working at the SOEs to carefully review the content related to criteria and adjust the indicators to meet the research objectives and the actual situation. In addition, in-depth interviews were conducted with five experts on economics management to unify the selection of evaluation criteria, better understand the content related to the research topic and solve problems arising during the discussion. The discussion and interview questions used are open-ended, exploratory questions to serve as a basis for supplementing and adjusting the indicators in the preliminary scale. Since the COVID-19 pandemic, group discussions and in-depth interviews were executed online on MS Teams in February 2022 and recorded in 60 minutes. The authors use Nvivo 11 software to store, encode and analyze qualitative data. The results obtained through in-depth interviews and discussions showed that 100% of the participants agreed with five evaluation criteria of State management for SOEs and the content of the indicators. Moreover, the authors adjusted words to be consistent with the education level of survey participants. The survey items for all the criteria used in the study are presented in Table 1.

Data Source

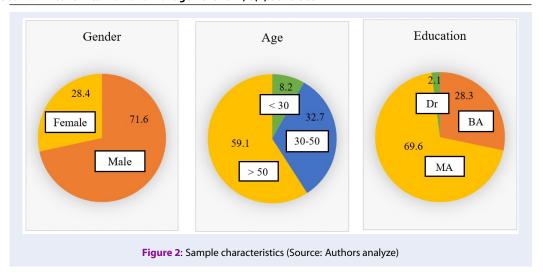
Hoang and Chu stated that the minimum sample size to use exploratory factor analysis is 50, preferably 100

or more 20 . The ratio of observations on an analytic variable of 5:1 or 10:1 will provide the minimum sample size of the study to ensure reliability. In this study, the authors use the 10:1 rule. The study has 34 indicators, so the number of samples needed is 34*10 = 340. To limit the case of invalid answer sheets, the authors carried out a survey of 440 managers.

The study used a convenient sampling method for managers working at the Commission for the Management of State Capital at Enterprises (30 votes) and SOEs (410 votes) containing Vietnam Posts and Telecommunications Group (VNPT), Vietnam National Petroleum Group (Petrolimex), Vietnam Electricity (EVN), Vietnam National Coal and Mineral Industries Holding Corporation Limited, Vietnam National Chemical Group (Vinachem), Vietnam Aviation Corporation (AVIAVIETNAM), Vietnam National Shipping Lines (VINALINES), Vietnam Southern Food Corporation (JSC), Vietnam Railways (VNR), Vietnam Expressway Services Engineering Joint Stock Company (VECE).

The authors divided equally among 10 SOEs to show an objective and fair assessment among them. The survey forms were sent directly and through email to managers from March, 2022 to April, 2022.

After cleaning the data, the study collected 425 valid answers (25 votes at the Commission for the Management of State Capital at Enterprises and 390 votes at the SOEs) with a return of 96.6 percent. Male respondents constituted 71.6% of the sample. 91.8% of respondents were middle-aged (above 35 years old). The respondents with an education level of a university bachelor (28.3%), Master's degree (69.6%), and Doctor of Philosophy (2.1%). The characteristics of the survey sample are consistent with the situation at the SOEs in Vietnam. Figure 2 shows the results of sample characteristics.



RESULTS ANALYSIS AND DISCUSSION

The results of Cronbach's alpha of the evaluation criteria scale of State management for SOEs showed that the latent variable "Effectiveness" has the highest of 0.833, while the latent variable "Equity" has the lowest Cronbach's Alpha value of 0.779. Compared with the standard 0.6, all observed items of the scale are internally consistent. The corrected item-total correlation coefficient is higher than 0.3. All scales achieve two reliability and discriminant validity. Hence, the scale is good and meets the reliable requirement for exploratory factor analysis 21. The EFA obtained results with the coefficient KMO = 0.803, Bartlett Test is statistically significant with Sig. = 0.000 (< 0.05), and five evaluation criteria were extracted with Eigenvalue = 1.213; Sums of Squared Loadings = 80.31% (higher than 50%). And the above five evaluation criteria can explain about 80.31% of the data variation and 19.69% of the observed variables can not explain the data ²². According to survey data, five evaluation criteria in the research model with 34 indicators were extracted to meet the requirement of convergent validity and discriminant validity 23 (see Table 1).

The results of assessing the importance and performance of 5 criteria with 34 indicators in Table 1 showed the indicators' importance has an average value from 3.55 to 4.25. It proves that they are important. For performance level, the average value is from 3.23 to 4.11. The results of Paired Sample T-Test of the evaluation criteria with Sig. = 0.000 lower than 0.05. It confirmed a difference between the assessment of the managers on the importance and the level of performance in State management for SOEs.

Most of the differences have a negative sign expressing that the performance level is lower than the degree of importance assessed by the managers.

Table 1: Survey items, reliability of measures, the importance and performance levels of the evaluation criteria

Criteria	Abbr.	Items	Cronbach's Alpha	Items loading	Importance	Performance	P-I	Sig.
Effectiveness	Effe1	The policies and strategies for SOEs belong to the country's socio-economic development policy.	0.835	0.898	4.24	3.98	-0.26	0.000
	Effe2	The orientations, legal documents and regulations for SOEs are promulgated quickly, timely and fully.		0.895	4.17	3.70	-0.47	0.000
	Effe3	The mechanism to deal with administrative procedures in management is favorable and creates conditions for SOEs to develop.		0.888	4.20	4.00	-0.20	0.000
	Effe4	The degree of well-balanced and close coordination between State agencies in the management of SOEs.		0.883	4.15	3.81	-0.34	0.000
	Effe5	State management agencies have policies to support and encourage SOEs to promote their strengths and potential to develop the economy.		0.876	4.07	4.00	-0.07	0.000
	Effe6	The SOEs seriously implement plans and tasks assigned by tate management agencies.		0.861	4.19	3.78	-0.41	0.000
	Effe7	The management, monitoring, and evaluation process of State management agencies for SOEs are transparent.		0.858	4.10	3.61	-0.49	0.000
	Effe8	The legal remedy is enough of a deterrent if there is an error in the State management of SOEs.		0.838	4.18	3.57	-0.61	0.000
Efficiency	Effi1	The policies and strategies for SOEs meet the requirements of state management objectives.	0.821	0.896	4.22	3.89	-0.33	0.000
	Effi2	The SOEs support and motivate other economic sectors to develop.		0.889	4.14	4.03	-0.11	0.000
	Effi3	The SOEs increase the State budget, create resources in society, and grow the economy.		0.886	4.20	3.50	-0.70	0.000
	Effi4	The SOEs use all state resources to accomplish their goals.		0.870	4.23	3.55	-0.68	0.000
	Effi5	The SOEs use the State budget to a minimum but achieve maximum operational efficiency.		0.863	4.25	3.23	-1.02	0.000

Continued on next page

Table 1 continued									
	Effi6	The SOEs help the economy out of the recession phase and		0.857	4.19	4.01	-0.18	0.000	
		maintain stability.							
	Effi7	The SOEs create jobs and income for citizens and ensure		0.850	4.21	3.91	-0.30	0.000	
		social security.							
	Effi8	The SOEs carry out production and business activities and		0.840	4.14	4.08	-0.06	0.000	
Relevance	Rel1	public-utility tasks assigned by the State. The policies and strategies for SOEs are relevant to the		0.894	4.12	3.78	-0.34	0.000	
Relevance	Rell	country's socio-economic conditions and situations.	0.837	0.094	4.12	3.70	-0.54	0.000	
	Rel2	The objectives set in the state management process are con-		0.882	4.00	4.00	0.00	0.000	
		sistent with the actual situation of SOEs.							
	Rel3	The plans, regulatory documents, and laws promulgated in		0.873	4.05	4.11	0.06	0.000	
		the state management process of SOEs are highly feasible.							
	Rel4	The business activities of SOEs are consistent with the de-		0.855	3.99	3.87	-0.12	0.000	
		velopment of the international integration economy.							
	Rel5	The business activities of SOEs are consistent with the re-		0.848	3.85	3.85	0.00	0.000	
		quirements of the objects of the economy.							
Sustainability	Rel6	The business activities of SOEs are consistent with interna-		0.831	4.01	4.01	0.00	0.000	
	Rel7	tional requirements, practices, and regulations. The state management process is consistent with the busi-		0.828	4.00	3.99	-0.01	0.000	
	Ke1/	ness activities of SOEs.		0.020	4.00	3.99	-0.01	0.000	
	Sus1	The policies and strategies for SOEs have a long-term vi-	0.800	0.883	4.08	3.95	-0.13	0.000	
		sion and meet the requirements of future socio-economic	0.000						
		development.							
	Sus2	The plans, regulations, and laws have the flexibility to adapt		0.866	4.03	4.05	0.02	0.000	
		to future economic fluctuations.							
	Sus3	The business activities of SOEs create a healthy competitive		0.852	3.90	3.90	0.00	0.000	
		environment among different economic sectors.							

Continued on next page

Table 1 continued									
	Sus4	The business activities of SOEs focus on developing the country's economy and aim to serve long-term benefits for the citizens.		0.848	3.96	3.88	-0.08	0.000	
	Sus5	The objectives set in the state management ensure that there is no conflict with the future development orienta- tion of SOEs.		0.844	4.07	4.00	-0.07	0.000	
	Sus6	State management of SOEs ensures stability, consistency, and equality.		0.837	4.04	4.01	-0.03	0.000	
Equity	Equ1	The policies and strategies for SOEs ensure the harmony of the common interests of the economy.	0.817	0.877	4.10	3.90	-0.20	0.000	
	Equ2	The resources are scattered proportionate to the development potential of SOEs.		0.866	4.08	3.80	-0.28	0.000	
	Equ3	The SOEs keep a balance between business activities and performing public duties.		0.853	3.98	3.98	0.00	0.000	
	Equ4	The SOEs maintain a balance in business activities, creating conditions for other economic sectors to develop together.		0.847	3.87	3.70	-0.17	0.000	
	Equ5	State management of SOEs creates a balance with other economic sectors.		0.833	3.55	3.55	0.00	0.000	

Sources: Authors analyze

The analysis results on the IPA model in Figure 3 showed:

Quadrant I – Concentrate here: There are ten indicators consisting of Effi1, Effi3, Effe4, Effi5, Effe2, Effe4, Effe6, Effe7, Effe8, Rel1. The indicators scattered in this quadrant are rated as important in the State management for SOEs. In which, importance is higher than the median value (4.1), but performance is lower than one (3.9). Based on this result, State management agencies need to increase investment and develop and improve the above indicators.

Quadrant II – Keep up the good work: There are six indicators with Effi2, Effi6, Effi7, Effi8, Effe1, Effe3. These indicators are rated as highly important, and they are conducted with good performance. Consequently, State management agencies need to maintain and promote these strengths.

Quadrant III – Lower priority: There are also six indicators with Rel4, Rel5, Sus4, Equ2, Equ4, Equ5. This indicator has both importance and performance is lower than the median value. It means, State management agencies do not need to invest excessive resources in the development of these indicators.

Quadrant IV – Possible overkill: There are eleven indicators with Effe5, Rel2, Rel3, Rel6, Rel7, Sus2, Sus6, Equ3. These indicators are of low importance, but the performance of State management agencies is good. And so, State management agencies should limit investment in these indicators. However, they are also current stable indicators that need to be maintained. The results of the scatterplot analysis showed that the indicators are scattered in 4 parts I, II, III, IV of the scatter plot simple. Especially, up to 10 indicators scattered in the quadrant I of the IPA model focus on effectiveness and efficiency criteria. It pointed out the inefficiency and ineffectiveness of State management agencies for SOEs. This result has reflected the situation of State agencies.

The highlight of this study that makes it different from study of Ngo², Tran & Nguyen³ by applying the method of measuring the evaluation criteria of State management for SOEs is done from the perspective of managers through the IPA model, which is more detailed and realistic than the previous research models. On the other hand, this study carried out evaluation criteria of State management for SOEs in a specific type of enterprise. Therefore, compared with the research of Tran & Nguyen³, this study has different scientific and practical significance. The results of the IPA model analysis have given the Government, the leader of State management agencies for SOEs, a more direct view of their management in the past. Thus, this study can create a model for future studies on the evaluation criteria of State management for SOEs.

MANAGERIAL IMPLICATIONS

The results of this study bring some managerial implications for both theoretical and practice. For theoretical implication, by analyzing the evaluation criteria of State management for SOEs, this research contributes to the body of State management criteria literature. For practice implication, this is the first study exploring the evaluation criteria of State management for SOEs based on the IPA model analysis. Therefore, this study contributes to providing some useful information for the Government and State agencies to improve the State management for SOEs as follows:

To begin with effectiveness criteria, the Government needs to step up propaganda and raise awareness at all levels (from central to localities) to realize the importance of State management for SOEs. Therefore, it can enhance awareness of law enforcement. Moreover, the Government needs to develop a specific decentralized model to implement policies and contents of state management for SOEs.

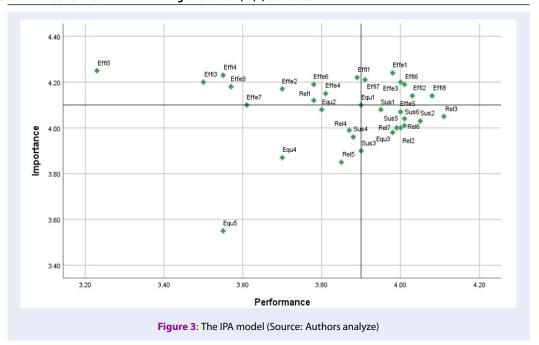
Next, the Government needs to promote the development of SOEs. At the same time, the State must enhance the effective use of resources to meet the needs of socio-economic development. Additionally, the State needs to improve the direction, supervision, and inspection of the conduct plans for capitalization and divestment of state capital in enterprises.

Finally, the government needs to improve the quality of corporate governance to approach the "good governance model". Besides, the Government should build a professional and highly qualified SOEs management team, financial transparency, technology development, innovation capacity, and modern management consistent with international standards.

CONCLUSIONS AND LIMITATIONS

The study identifies and analyzes five evaluation criteria of State management for SOEs consisting of effectiveness, efficiency, relevance, sustainability, and equity. The data was obtained by a direct survey of 425 managers. And they were analyzed by Cronbach's Alpha test, Exploratory Factor Analysis, Paired Samples T-Test, and IPA model. The analysis results show that the indicators in the 5 evaluation criteria are scattered in four parts of the IPA model. In Particular, quadrant I has up to ten indicators that have high important levels, but the level of performance is not high, focusing on efficiency and effectiveness criteria.

The limitation of this study is that SOEs are an economic component of Vietnam, but private enterprises are also an important part of the Vietnamese economy. Therefore, future research can be extended to



private enterprises and assess state management criteria, using the model that the authors develop here.

ABBREVIATIONS

DNNN: Doanh nghiệp nhà nước IGA: Improvement gap analysis

IPA: Importance Performance Analysis

IPA-IGA: Importance Performance Analysis - Im-

provement gap analysis

OECD: Organization for Economic Cooperation and Development

PRCA: Penalty-reward contrast analysis

PRCA-IPA: Penalty-reward contrast analysis - Impor-

tance Performance Analysis SOEs: State-owned enterprises

CONFLICT OF INTEREST STATEMENT

The authors declares that there is no conflict of interest.

AUTHOR CONTRIBUTIONS

Nguyen Danh Nam: research data collection Nguyen Danh Nam and Uong Thị Ngoc Lan: analyze and explain

Uong Thi Ngoc Lan: prepare manuscript

REFERENCES

 Constantine C. Economic structures, institutions and economic performance. Journal of Economic Structures 2017;6(2):1-18;Available from: https://doi.org/10.1186/ s40008-017-0063-1.

- Ngo VV. Reforming the management of State-owned enterprises in Vietnam today. Vietnam Social Sciences Review 2012;12;28-37;
- Tran KC & Nguyen TL. The position and role of state-owned enterprises in the socialist-oriented market economy. Communist Review 2021; Available from: https://www.tapchicongsan.org.vn/web/guest/kinh-te/-/2018/821690/view_content.
- Schiavo-Campo S & Sundaram PSA. To Serve and to Preserve: Improving Public Administration in a Competitive World. Asian Development Bank Publisher; 2000;.
- OECD. OECD Guidelines on Corporate Governance of State-Owned Enterprises. Paris: OECD Publishing; 2015;Available from: https://doi.org/10.1787/9789264244160-en.
- Nguyen MQ. Restructuring the State-owned-Enterprises: some issues of principle and approach. Journal of Economics and Development 2013;193;29-36;.
- World Bank. From Crisis to Sustainable Growth: The Long-Term Perspective Study on SubSaharan Africa (The "LTPS"). Washington DC; 1989;.
- 8. OECD. Evaluation Criteria; 2009;Available from: https://www.oecd.org/dac/evaluation/daccriteriaforevaluatingdevelopmentassistance.htm.
- Dao AT. State management of electronic commerce. [PhD Thesis]. National Economics University: 2013;.
- Le HT. State management for business activities of non-life insurance enterprises in Vietnam. [PhD Thesis]. Thuongmai University; 2019;.
- Martilla JA & James JC. Importance-Performance Analysis. Journal of Marketing 1977;41(1);77-79;Available from: https://doi.org/10.2307/1250495.
- Martin DW. An importance performance analysis of service providers' perception of quality service in the hotel industry. Journal of Hospitality & Leisure Marketing 1995;3(1);5-17;Available from: https://doi.org/10.1300/J150v03n01_02.
- Pham TTT. Policies for improving tourism services management quality in Kon Tum province. VNU Journal of Policies and Management Studies 2017;33(1):52-61;
- Nitse PS & Bush RP. An examination of retail dental practices versus priv-ate dental practices using an Importance Performance Analysis. Health Marketing Quarterly 1993;11(1-2);207-221;Available from: https://doi.org/10.1300/J026v11n01_14.

Science & Technology Development Journal – Economics - Law and Management 2022, 6(4):3820-3831

- Nguyen TKQ & Huynh BQ. Classification of services quality attributes using Kano's model: the case at the outpatient department of Trung Vuong hospital. Science & Technology Development Journal - Economics-Law and Management 2019;4(1);S154 - S164;Available from: 10.32508/stdjelm.v3iSI.
- Alberty S & Mihailik BJ. The Use of Importance-Performance Analysis as an Evaluative Technique in Adult Education. Evaluation Review 1989;13(1);33-44;Available from: https://doi.org/ 10.1177/0193841X8901300103.
- Bao T & Nguyen TTL. Assessment of higher education service quality under the IPA model at the University of Finance - Marketing. Journal of Research Finance - Marketing 2020;57;52-62.
- Ennew CT, Reed GV & Binks MR. Importance-Performance Analysis and the measurement of service quality. European Journal of Marketing 1993;27(2);59-70;Available from: https://doi.org/10.1108/03090569310026402.

- Mikulic J. The Kano model A review of its application in marketing research from 1984-2006. Proceedings of the International Conference Marketing Theory Challenges in Transitional Countries 2007;87-96;
- Hoang N & Chu NMN. Research Data Analysis with SPSS. Vol. I, Hong Duc Publisher, Ho Chi Minh City; 2008; Available from: https://sachvui.com/ebook/phan-tich-du-lieu-nghien-cuu-voi-spss-tap-1-hoang-trong-chu-nguyen-mong-ngoc.857. html
- Nunnally JC & Bernstein IH. The Assessment of Reliability. Psychometric Theory 1994;3;248-292;.
- Hair JFJ, Anderson RE, Tatham RL & Black WC. Multivariate Data Analysis (5th edn). New Jersey: Prentice Hall College Div, Upper Saddle River; 1998;.
- Hair JFJ, Black WC, Babin BJ & Anderson RE. Multivariate Data Analysis (7th edn). New Jersey: Prentice Hall, Upper Saddle River, 2010;.

Open Access Full Text Article

Ứng dụng mô hình IPA để đánh giá các tiêu chí quản lý đối với các doanh nghiệp Nhà nước

Nguyễn Danh Nam^{1,*}, Uông Thị Ngọc Lan²



Use your smartphone to scan this QR code and download this article

TÓM TẮT

Trong xã hội hiện đại, quản lý Nhà nước đóng vai trò quan trong. Và các doanh nghiệp Nhà nước ở Việt Nam đóng vai trò nòng cốt trong phát triển kinh tế thời hậu chiến. Vì vậy, mục tiêu chính của nghiên cứu là phân tích các tiêu chí đánh giá của QLNN đối với các DNNN. Bài báo xác định các tiểu chí và phân tích quản lý DNNN dựa trên mô hình IPA để đo lường khoảng cách giữa mức độ quan trọng và mức độ thực hiện của các tiêu chí. Nghiên cứu sử dụng dữ liệu định tính và định lượng thu thập được từ quá trình phỏng vấn các chuyên gia và khảo sát 425 nhà quản lý. Kiểm định Cronbach's Alpha, phân tích nhân tố khám phá, kiểm định Paired Samples T-Test và mô hình IPA được sử dụng để phân tích dữ liệu. Kết quả nghiên cứu chỉ ra rằng các chỉ tiêu của các tiêu chí đánh giá được phân bổ ở 4 góc phần tư của mô hình IPA. Đặc biệt, gốc phần tư thứ nhất có 10 chỉ tiêu được đánh giá ở mức độ thực hiện thấp, tập trung vào tiêu chí hiệu quả và hiệu lực. Điều đó chứng to hiệu quả và hiệu lực quản lý của Nhà nước chưa được coi trong. Góc phần tư thứ hai – tiếp tục duy trì có 6 chỉ tiêu. Góc phần tư thứ ba (hạn chế phát triển) có 6 chỉ tiêu. Và góc phần tư thứ tư (giảm sự đầu tư) có 11 chỉ tiêu. Kết quả đạt được mang lại ý nghĩa thiết thực cho cán bộ quản lý của các cơ quan quản lý Nhà nước đánh giá được thực trạng công tác quản lý Nhà nước đối với DNNN trong thời gian qua. Từ việc phân tích mức độ quan trọng và mức độ hiệu quả trong mô hình IPA, hai tiêu chí cần được tập trung cải tiến là hiệu quả và hiệu lực. Bài báo cũng đưa ra những trao đổi và đề xuất các giải pháp nhằm hoàn thiên công tác quản lý của Nhà nước. Ngoài ra, ma trận IPA cũng đang được phân tích để tạo cơ sở cho các hàm ý quản lý nhằm nâng cao năng lực quản lý Nhà nước đối với các DNNN trong tương lai.

Từ khoá: tiêu chí đánh giá, doanh nghiệp Nhà nước, quản lý Nhà nước, mô hình IPA

Liên hệ

Nguyễn Danh Nam, Trường Đại học Công nghệ Đông Á

Email: ndnam.dr.90@gmail.com

Lịch sử

Ngày nhận: 23/5/2022
Ngày chấp nhận: 29/11/2022
Ngày đăng: 31/1/2023

DOI: https://doi.org/10.32508/stdjelm.v6i4.1071



Bản quyền

© ĐHQG Tp.HCM. Đây là bài báo công bố mở được phát hành theo các điều khoản của the Creative Commons Attribution 4.0 International license.



Trích dẫn bài báo này: Nam N D, Lan U T N. Ứng dụng mô hình IPA để đánh giá các tiêu chí quản lý đối với các doanh nghiệp Nhà nước. Sci. Tech. Dev. J. - Eco. Law Manag.; 2022, 6(4):3820-3831.

¹Trường Đại học Công nghệ Đông Á

²Trường Đại học Kinh tế, Đại học Quốc gia Hà Nội